



Teaching and Learning Committee

Office of Academics Walkthroughs
September 20, 2023

Keisha Redd-Hannans
Assistant Superintendent of Curriculum, Instruction, and Assessment

Office of Academics Walkthroughs

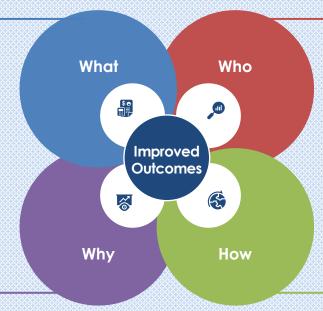


Goal: To improve teacher quality and student outcomes in all 41 schools

Classroom walkthroughs are a tool to observe teaching and learning in real time

To strengthen communication about effective instructional practices between the Academic Team, School Leaders, and Teachers through observations and debriefing sessions

To collect data to inform professional development needs



Assistant Superintendent of Curriculum, Instruction, and Assessment

Assistant Superintendent of Instructional Leadership

Curriculum Supervisors

Principal

Provide actionable feedback to the School Team

When: September 7, 2023 – October 31, 2023

Facilitator: Keisha Redd-Hannans

Voices from the Field



Feedback

Kim Daniley, Principal

"I appreciated having the Academic Team provide feedback early in the school year and assess our needs to offer support. It helped us to celebrate the good things that are happening and sharpen our focus on identifying our next steps to meet the needs of our students."

Kathy Russell-Beck, Principal

"It's time for us to shift our focus from the operational to the instructional.

Dr. Jennifer Sinal-Swingler, Secondary Supervisor of English Language Arts

"I am able to make genuine connections with staff. This opportunity provides time to foster relationships between building leadership and central office"

Paul Camarco, Principal

"The next steps provided the instructional focus for the year."

Jennifer Tousignant, Elementary Supervisor of Reading and Language Arts

"This has been a great opportunity to see our new core program and professional earning in action!"

Sandy Kaliszweski, Principal

"The walkthrough process validated the work MASH has invested in with high expectations for planning small group instruction and DOK questioning, but highlighted areas to improve high quality instruction through content supervisor feedback.









Teaching and Learning Committee
Meeting Focus Area:
Chronic Absenteeism
DRAFT

September 20, 2023

Office of Youth, Family, and Community Engagement

YFCE

Gemma Joseph Lumpkin
Chief of Youth, Family and Community Engagement

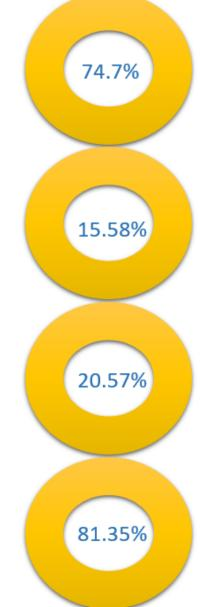


Table of Contents

Teaching and Learning Committee Topics	Slide number
Why Support After School Programming	3
2022-2023 End of the Year Data	4 to 6
Staffing Support for Chronic Absenteeism for Youth, Family and Community Engagement	7
Multi-Tiered Systems of Support Attendance Multi-Tiered Support Toolkit	8-9
Progress Monitoring Structures	10-11
2023-2024 Chronic Absenteeism Target	12
District Chronic Absenteeism Rates	13
Multi-Tiered Systems of Support	14



Why Support After-School Programming



Poverty Rate- Measured by Free and Reduced Meals

Eligible for Free/Reduced	All Student Count*	Eligible for Free/Reduced Price Meals
Price Meals Count*		Percentage*
14,298	19,150	74.7%

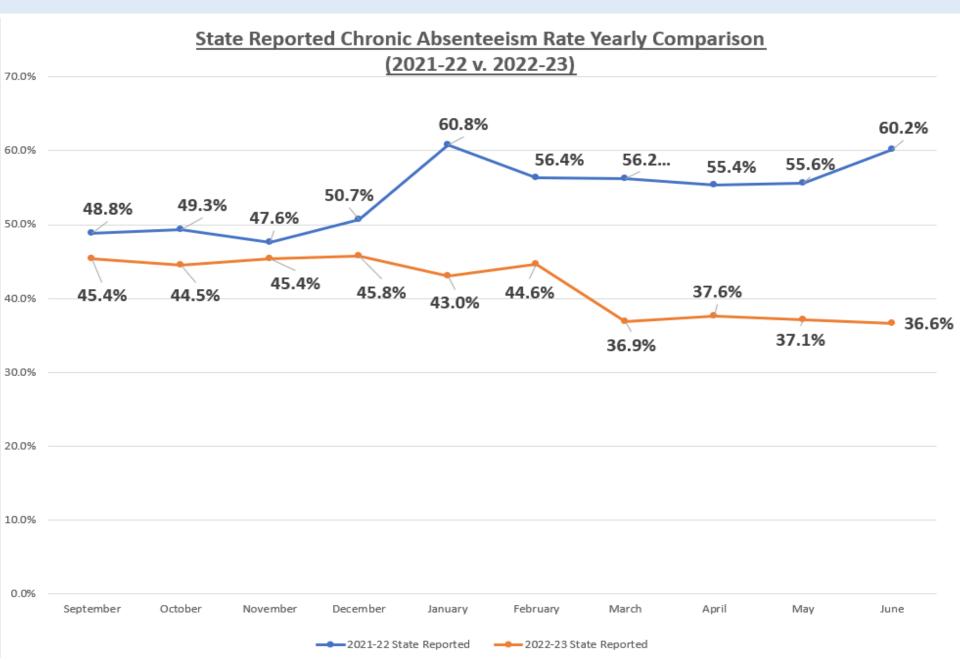
Students with Disabilities

English Language Learners

High Needs Students

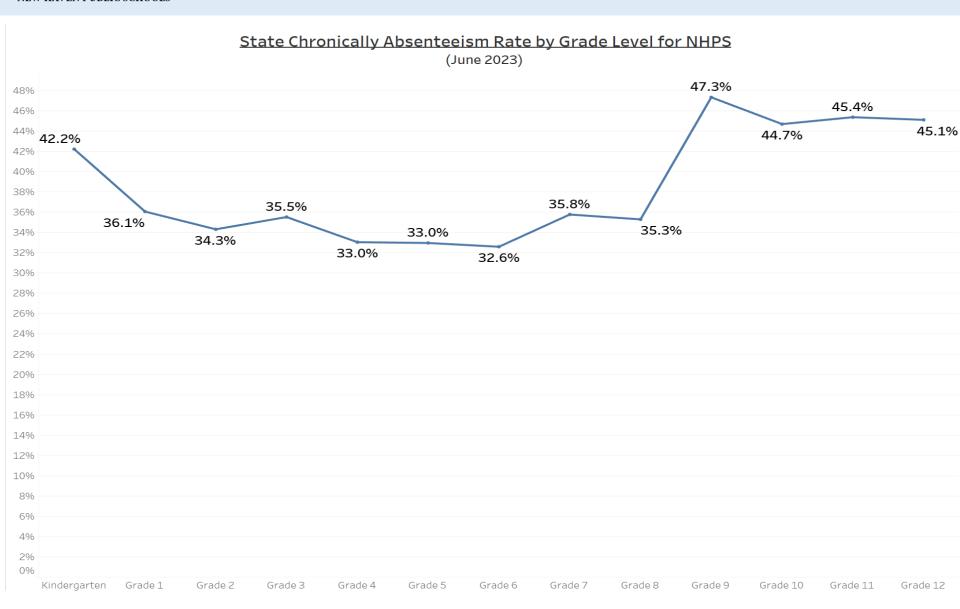


2022-2023 End of the Year Data





End of Year-Patterns of Chronic Absenteeism by Grade





End of Year- Yearly State Reported Chronically Absenteeism Rate by School (Attendance Range: 8/29/2017-6/15/2023)

School Name	2017-18	2018-19	2019-20	2020-21	2021-22	2022-23	Trendline	1 YR Diff	Current Total Pop.	Last Year FOY	CY Target Number	CY Target
New Haven Public Schools	19.9	19.3	21.1	34.3	58.1	36.6		-21.5	17785	6509	4882	27.5%

Sample of Rates by School

•											
Augusta Lewis Troup School	23.4	27.2	26.9	59.4	60.2	54.4	-5.8	400	218	163	40.8%
Barack H. Obama Magnet University School	12.8	13	14.2	32.1	53.5	38.8	-14.7	277	107	81	29.1%
Barnard Environmental Magnet School	15.4	21.8	16.8	24.9	48.2	22.5	-25.7	454	102	77	16.9%
L.W. Beecher Museum School of Arts and Sciences	22.2	17.3	17.4	31.6	46.7	29.8	-17.0	417	124	93	22.3%
Benjamin Jepson Magnet School	10.1	9.3	10.9	24	51.2	32.8	-18.4	411	135	101	24.6%
Betsy Ross Arts Magnet School	13.7	15.2	23	37.6	74.1	39.4	-34.7	343	135	101	29.6%
Bishop Woods Architecture & Design Academy	23.2	14.6	16.3	37.9	60.2	41.1	-19.1	444	182	137	30.8%
Brennan-Rogers: Art of Comm & Media Magnet School	23.7	29.8	33.2	53.8	84.8	50.4	-34.4	205	103	77	37.8%
Celentano Bio Tech Health and Medical Magnet School	22.5	16.5	18	26.5	51.3	43.8	-7.5	360	158	118	32.9%
Clinton Avenue School	18.2	15.8	15.6	37.3	65.3	33.8	-31.5	465	157	118	25.4%
Conte West Hills Magnet: Exp. & Innovation	13.6	17.4	21.7	39.2	70.5	37.1	-33.4	542	201	151	27.8%
Cooperative Arts & Humanities Magnet High School	14.4	19	19.6	22.7	58.3	34.5	-23.8	568	196	147	25.9%



Staffing Support for Chronic Absenteeism for Youth, Family and Community Engagement

25% increase of DPS staff from 15 to 20

100 additional part-time teachers and support staff trained in Home Visiting for Learner Engagement and Attendance

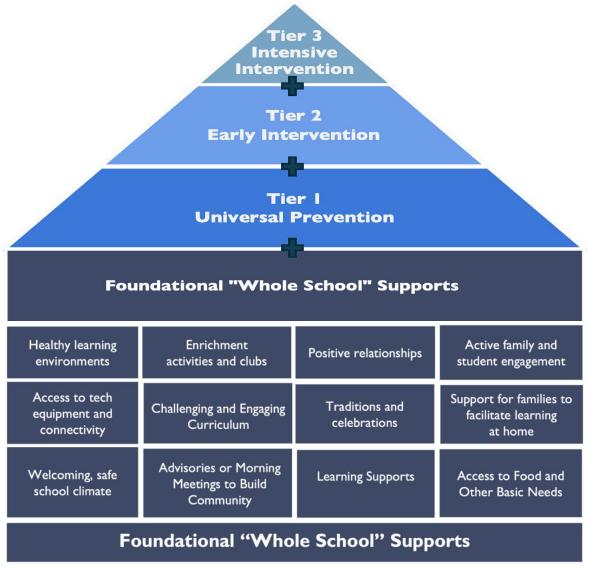
4 School-Community Care Coordinators 1 Care Coordinator focused on homeless 12 Community
Partners
Supporting
home visits via
our Learner
Engagement
and
Attendance/
Youth Connect
for attendance

Over 2000 students and families served via Title 1 Parent Liaisons and Family Resource Centers

7472 home visiting, meaningful outreach completed



Multi-Tiered Systems of Support





Attendance Multi-Tiered Support Toolkit

Potential Script



Attendance Recommended Intervention

ATTENDANCE Multi-tiered SUPPORT TOOLKIT

This toolkit aims to ensure that students at risk of being chronically absent and their families are contacted and engaged.





Click the link below to see a video on how to access information of students on Power Schools

https://docs.google.com/docu ment/d/1W 3sYoFsVvDWmQ9 pRsOAsv3owzYBs2PYWBKVqDr VNQI/edit?usp=sharing



Out	Level	Recommended Intervention	Potential Script
2-5	Alert	Teachers and school team will make a phone call to home to check in	Hello parent, we are calling to check in and see if everything is "ok," We missed, how is he/she?
6-10	Moderate	Phone call with script LEAP home visits- Link: https://portal.ct.gov/SDE/Chronic-Absence/Learner-Engagement-and-Attendance-Program-LEAP Assign success mentor- Link: https://drive.google.com/file/d/14bAeb0T2FGixmWlePBUAOys3 RknHCw5O/view Implement success plan (Triple SSST Plan) school based staff, student and families	Hello parent, I am the for school. I'm calling to see how the school year is going with Please let us know how can we assist in making this year a success for your child. Can we set up a day to meet and go over services that can benefit your child. (start a conversating)
11-14	Serious	Phone call LEAP home visits- Link: https://portal.ct.gov/SDE/Chronic-Absence/Learner-Engagement-and-Attendance-Program-LEAP NHPS/Governor's Partnership Mentor referral- Link: https://www.preventionworksct.org/resources/mentoring-resources/new-haven-mentee-referral-portal.html Letter from Superintendent	Hello parent, I am the for school. I'm calling to see how the school year is going with Can we set up a day to meet and go over services that can benefit your child. We would like to discuss different community resources available to you. (start a conversating)
15-17	Severe	Letter of attendance Referral to Youth Connect- Link: https://nhpsorientation.net/ferpaconsent/ Referral to school and community based supports and home visits	Hello parent, I am the for school. I'm calling to see how the school year is going with Can we set up a day to meet and go over services that can benefit your child. We would like to discuss different community resources available to you. We are recommending a community-based mentor for your student to support them both in and out of school. Can we set up a day to meet and go over services that can benefit him/her.
18+	Extreme	Home visits: https://docs.google.com/forms/d /17S_CY0mF8md8_eLND18IG9oR BU7A6Dm-FgAVEgz6k5E/edit Intense review for intra-agency community response	



Progress Monitoring Structures

Progress Monitoring Teams	Frequency
Cabinet	Daily Attendance
District Attendance Team	 Weekly Attendance Weekly School by School Chronic Absenteeism Reduction Goals
School Based Attendance Teams	Daily AttendanceWeekly Attendance



Progress Monitoring Structures

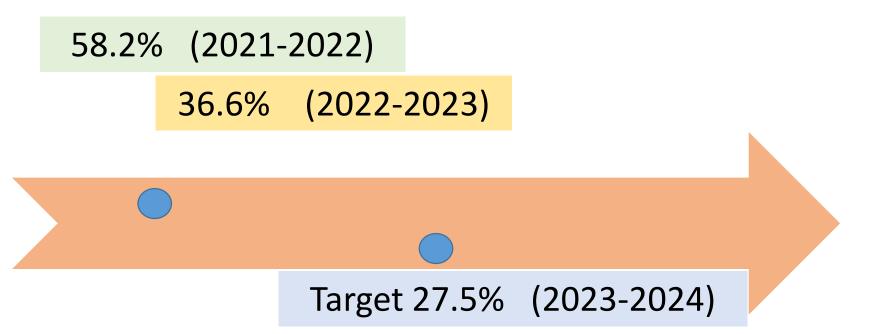
Example – Attendance as of September 14, 2023

		9/14/20	8/31/20	9/1/20	9/5/20	9/6/202	9/7/20	9/8/20	9/11/20	9/12/20	9/13/20	9/14/20	
School	K-12#	23	23	23	23	3	23	23	23	23	23	23	Diff
District total 23-24	17687	1705	88.5%	89.3%	89.7%	89.9%	85.4%	88.9%	89.4%		90.3%	90.4%	0.1%
District Total 22-23			90.8%	89.6%	82.0%	89.3%	90.2%	89.2%	88.1%		90.7%	90.0%	

		9/14/20	8/31/20	9/1/20	9/5/20	9/6/202	9/7/20	9/8/20	9/11/20	9/12/20	9/13/20	9/14/20	
School	K-12#	23	23	23	23	3	23	23	23	23	23	23	Diff
AL Troup	393	55	77.8%	75.7%	82.0%	85.7%	74.7%	80.4%	83.4%		85.3%	86.0%	0.7%
Barnard Env Magnet	449	34	89.3%	88.7%	89.2%	90.9%	86.3%	90.3%	88.8%		92.0%	92.4%	0.4%
Benjamin Jepson	402	27	92.5%	93.4%	90.9%	92.4%	91.9%	91.4%	92.1%		92.1%	93.3%	1.2%
Betsy Ross Arts	334	22	88.6%	88.6%	86.3%	87.7%	89.3%	85.2%	89.3%		88.3%	93.4%	5.1%
Bishop Woods	457	34	89.6%	88.5%	92.3%	88.3%	82.3%	88.9%	88.6%		92.8%	92.6%	-0.2%
Brennan-Rogers	192	34	80.4%	76.4%	78.2%	87.9%	77.3%	83.8%	80.1%		76.7%	82.3%	5.6%
Celentano	351	32	85.5%	82.9%	82.7%	87.6%	78.8%	88.0%	90.3%		92.0%	90.9%	-1.2%
Clemente	414	33	90.4%	80.9%	86.9%	86.6%	84.9%	90.7%	90.2%		92.8%	92.0%	-0.7%
Clinton Ave	456	38	89.1%	87.3%	91.8%	94.1%	86.0%	90.6%	90.1%		90.8%	91.7%	0.9%
Conte-West Hills	529	65	83.3%	86.1%	87.7%	88.0%	79.9%	87.6%	86.7%		89.7%	87.7%	-2.0%
Cooperative Arts HS	555	45	91.0%	96.5%	94.1%	93.6%	91.4%	90.9%	91.5%		90.1%	91.9%	1.8%



2023-2024 Chronic Absenteeism Target



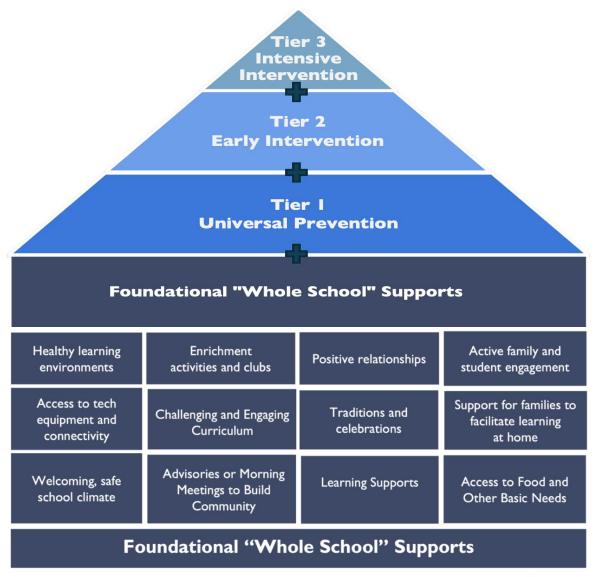


District Chronic Absenteeism Rates

District	k	1	2	3	4	5	6	7	8	9	10	11	12	total
Chronic	536	454	462	388	472	499	486	550	564	602	563	466	467	6509
Total	1217	1245	1269	1172	1342	1372	1377	1413	1398	1675	1589	1380	1344	17793
Average	44.04%	36.47%	36.41%	33.11%	35.17%	36.37%	35.29%	38.92%	40.34%	35.94%	35.43%	33.77%	34.75%	36.58%



Multi-Tiered Systems of Support





Thank You

